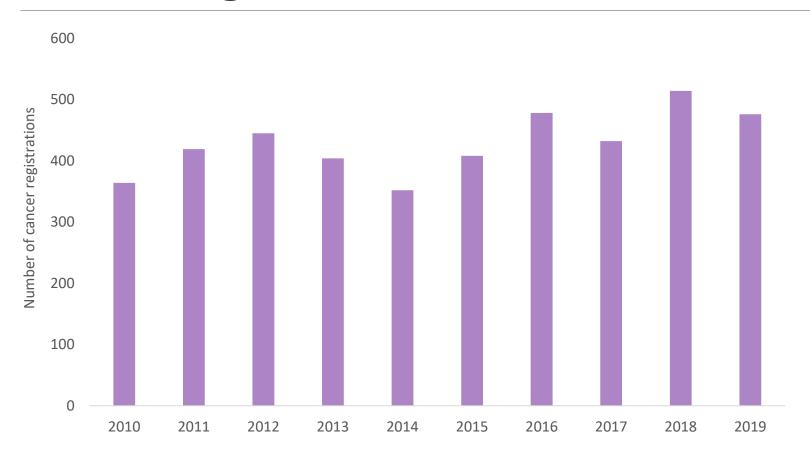
# Cancer incidence in Bermuda, 2010-2019

BERMUDA CANCER AND HEALTH CENTRE



#### Cancer registrations in Bermuda, 2010-2019

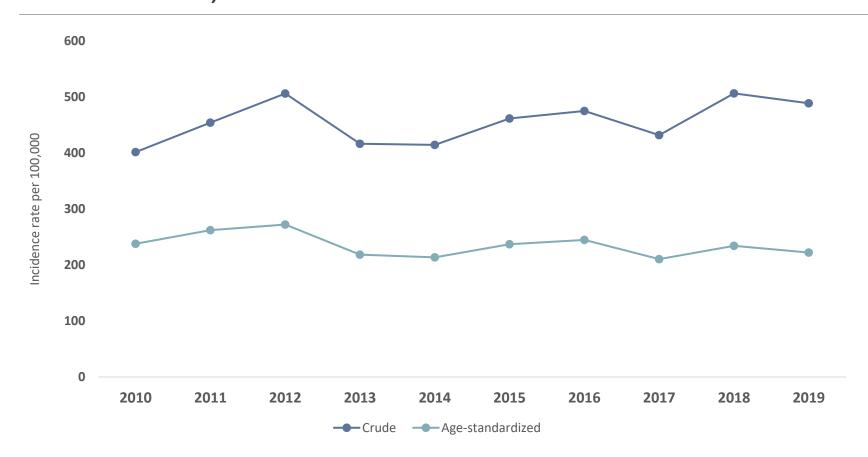




Source: Bermuda National Tumour Registry

Notes: Invasive and in situ carcinomas, includes non-melanoma skin cancer

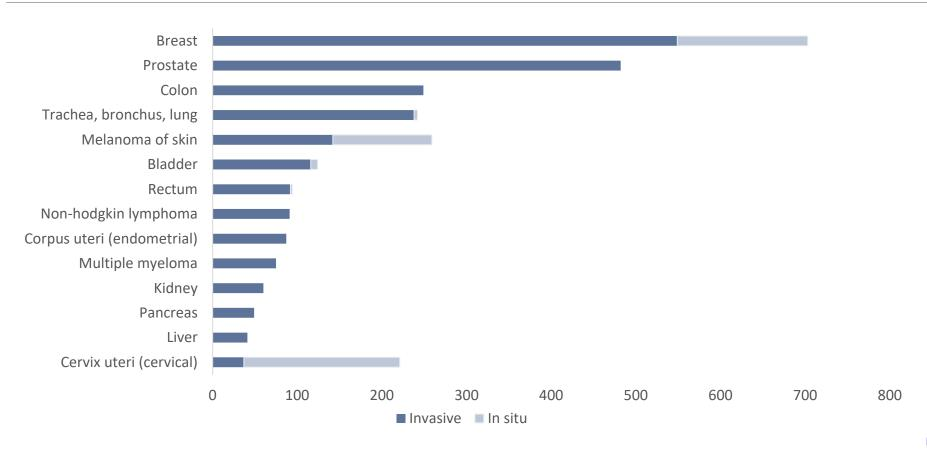
## Trends in incidence rates of malignant cancer, Bermuda, 2010-2019





Data source: Bermuda Cancer and Health Centre analysis of Bermuda National Tumour Registry data
Notes: Non-melanoma skin cancer and in-situ carcinoma excluded; age-adjusted to the World (Segi) standard population

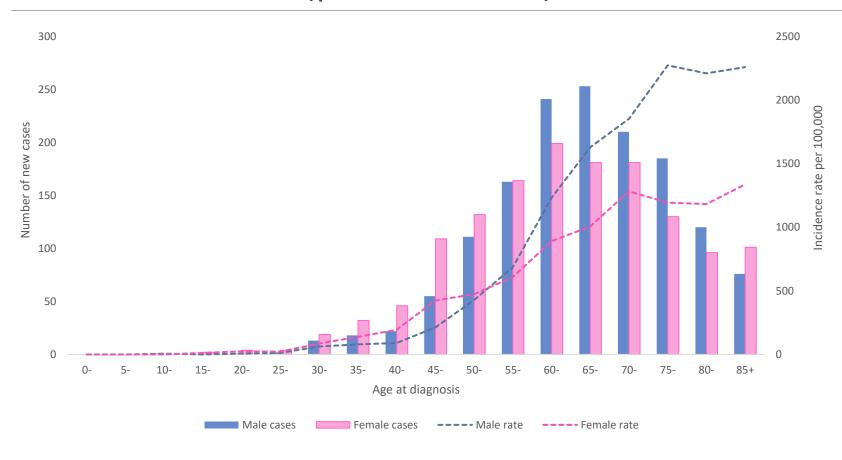
## New cancer cases for common cancer sites, Bermuda, 2010-2019





Source: Bermuda Cancer and Health Centre analysis of Bermuda National Tumour Registry data Notes: Excludes non-melanoma skin cancer

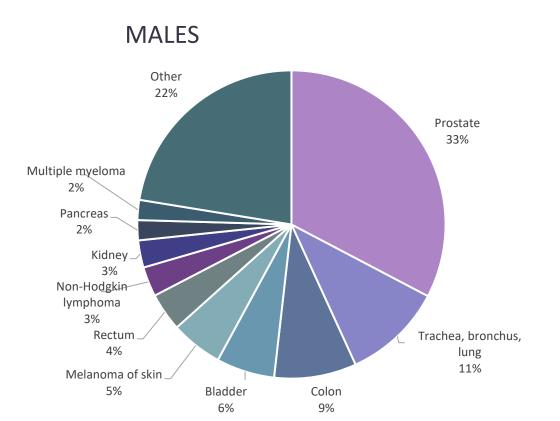
### Number of new cancer registrations and age-specific incidence rates (per 100,000), Bermuda, 2010-2019



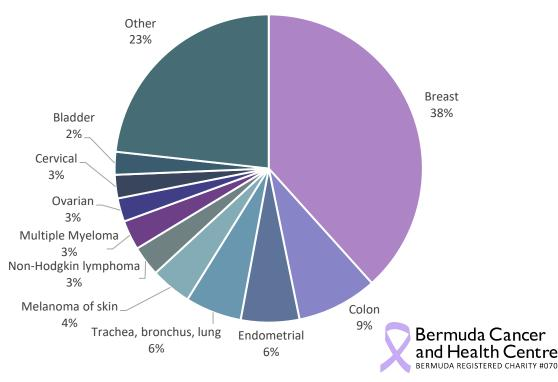


Source: Bermuda Cancer and Health Centre analysis of Bermuda National Tumour Registry data Notes: Invasive cancer (C00-97), excluding non-melanoma skin cancer (C44)

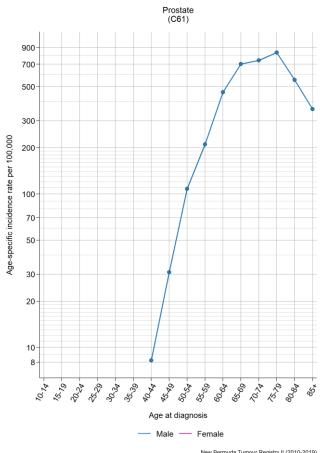
## 10 most common cancers, by sex, Bermuda 2010-2019

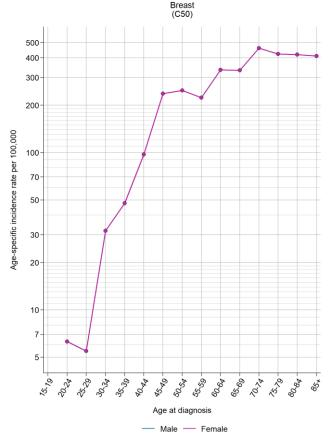


#### **FEMALES**



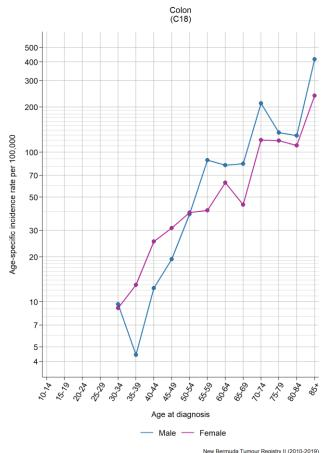
Source: Bermuda Cancer and Health Centre analysis of Bermuda National Tumour Registry data Notes: Invasive cancer (C00-97), excluding non-melanoma skin cancer (C44)

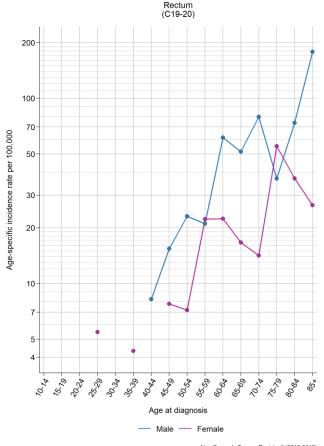






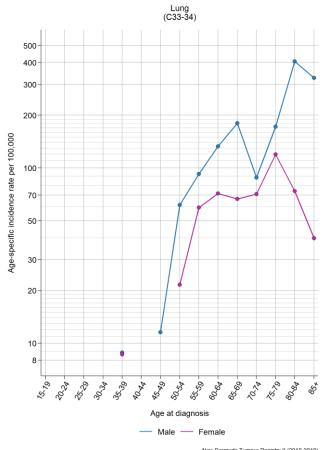
New Bermuda Tumour Registry II (2010-2019)

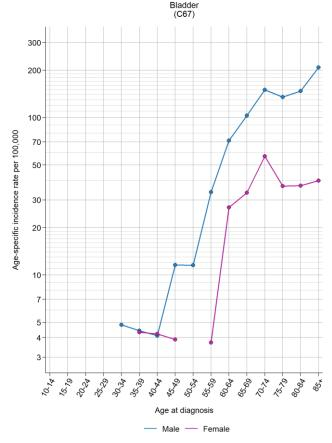






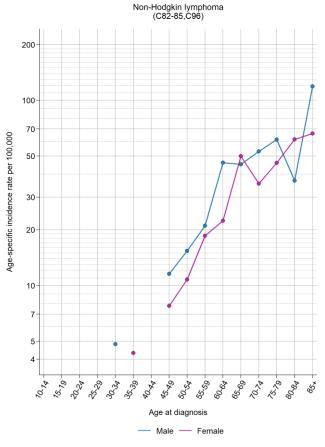
New Bermuda Tumour Registry II (2010-2019)

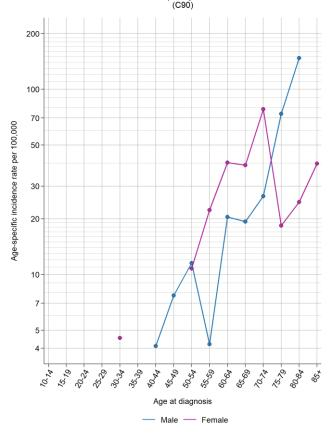






New Bermuda Tumour Registry II (2010-2019)

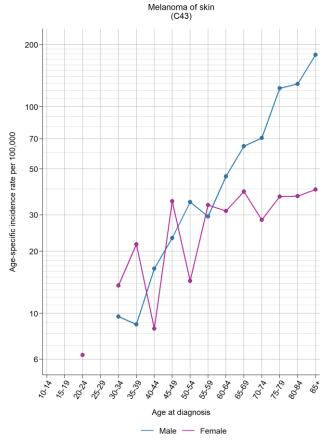


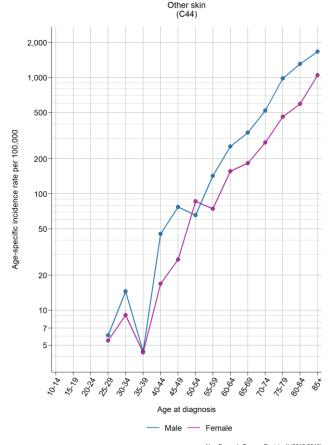


Multiple myeloma



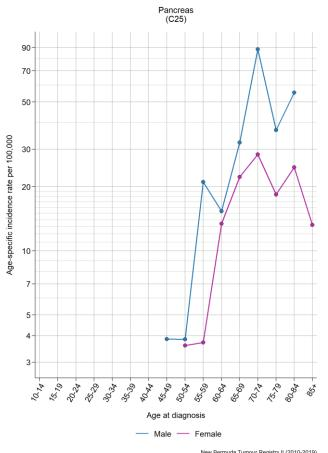
New Bermuda Tumour Registry II (2010-2019)

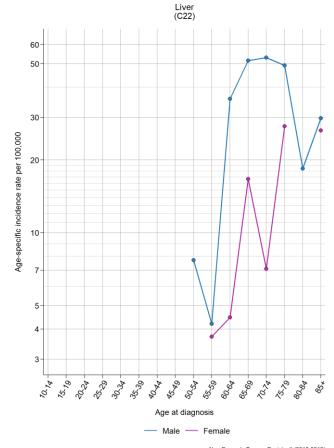






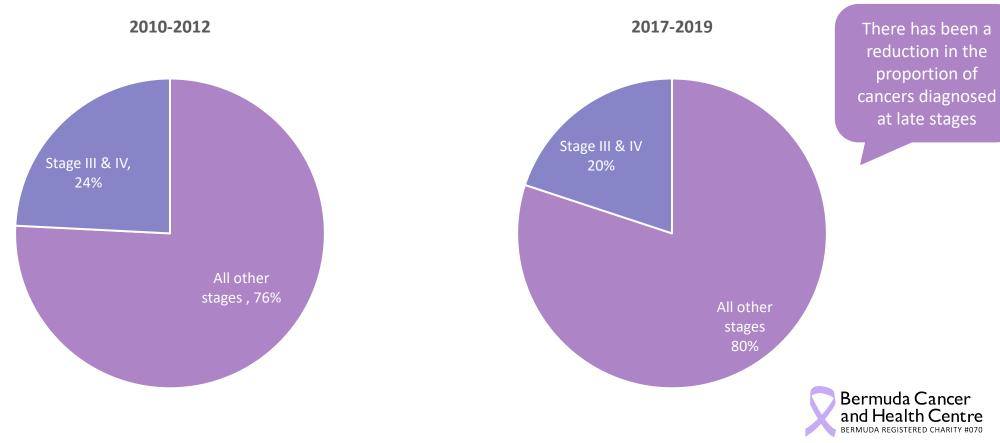
New Bermuda Tumour Registry II (2010-2019)





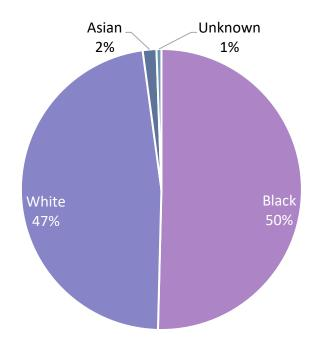


# Percentage of late stage (III and IV) cancers by year of diagnosis, 2010-2012 vs 2017-2019

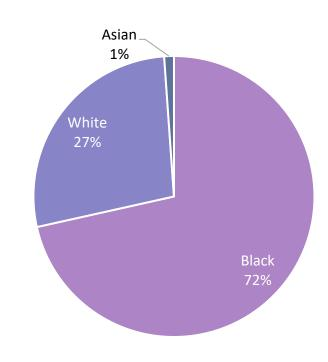


## Cancer registrations by stage at diagnosis and race (2017-2019)

#### STAGES 0 AND I



#### **STAGES III AND IV**



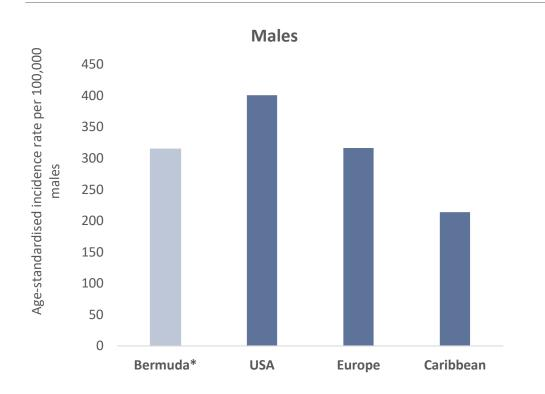
A disproportionate amount of late-stage diagnosis occurs among Black patients

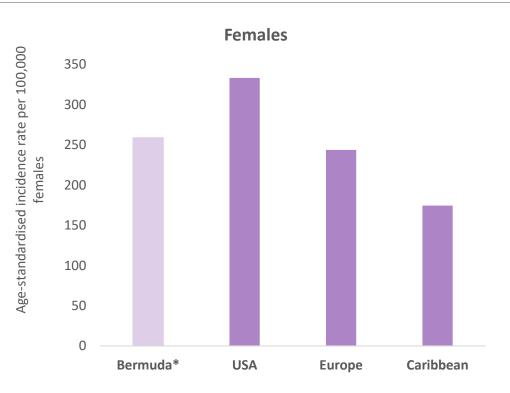


Data source: Bermuda National Tumour Registry

Notes: Excluding non-melanoma skin cancer. Cases with unknown stage at diagnosis are registered as Stage I. Stage 0=in situ, I=local, IIII= regional, IV=distant

# Comparison of incidence rates, by sex, 2020: Bermuda, US, Europe, Caribbean







Notes: Includes non-melanoma skin cancer; age-standardised to the World (Segi 1960) standard population Data sources: Bermuda National Tumour Registry 2017-19 average; GLOBOCAN 2020.

### Extra slides



#### Cancer registrations in Bermuda, 1979-2019

